

Selected" + str Sas

Pror_mod.use_y = False Pror_mod.use_z = True election at the end -a ob_select= 1

rror_mod.use_x = False rror_mod.use_y = False election at the end -add ob.select= 1 er ob.select=1 ntext.scene.objects.action "Selected" + str(modified irror ob.select = 0 bpy.context.selected_obje Mata.objects[one.name].sel

operation == "MIRROR_Y"

____z = False operation == "MIRROR_Z":

rror mod.use_x = rror_mod.use_y = Tr





















SAS® Academic Programs

SAS® SKILL BUILDER FOR STUDENTS

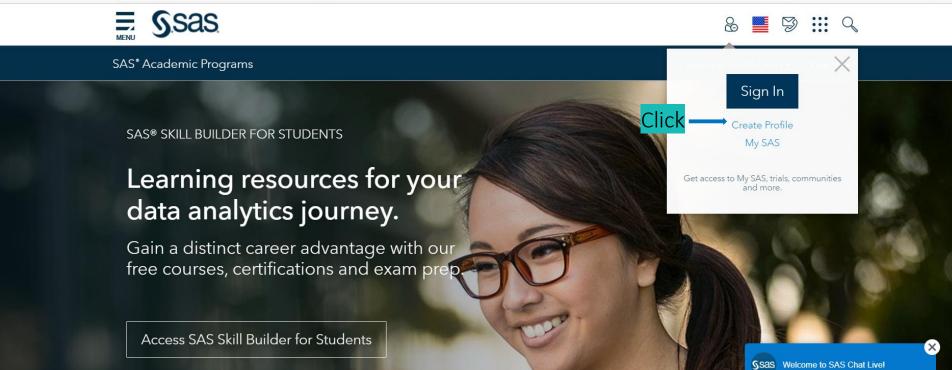
Learning resources for your data analytics journey.

Gain a distinct career advantage with our free courses, certifications and exam prep

Access SAS Skill Builder for Students









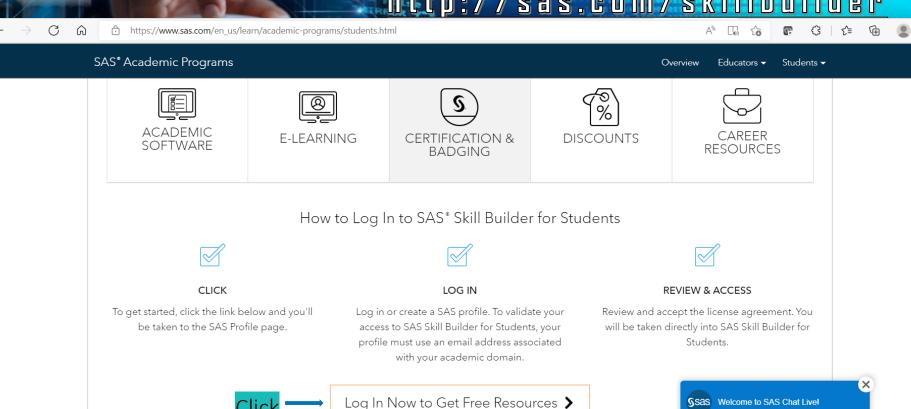
Country/Region *



How to learn SAS by E-learning? http://sas.com/skillbuilder

Send

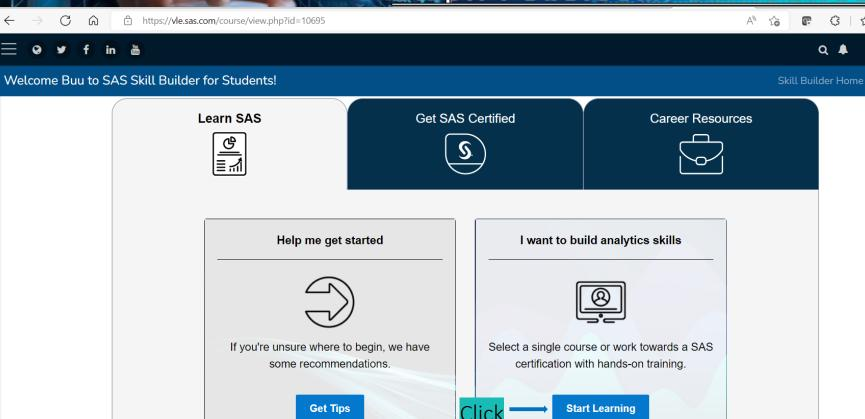
Type a message.





How to learn SAS by E-learning? http://sas.com/skillbuilder

Buu SAS





How to learn SAS by E-learning? http://sas.com/skillbuilder SAS Skill Builder for Students | SAS

Programming

E-LEARNING COURSES



- SAS Programming 1: Essentials ▼
- SAS Programming 2: Data Manipulation Techniques ▼
- SAS Programming Certification Review
- SAS Programming 3: Advanced Techniques
- SAS SQL 1: Essentials
- SAS Macro Language 1: Essentials
- SAS Macro Language 2: Advanced Techniques
- Programming for SAS Viya

